

## MS-103 Technical Information Pack

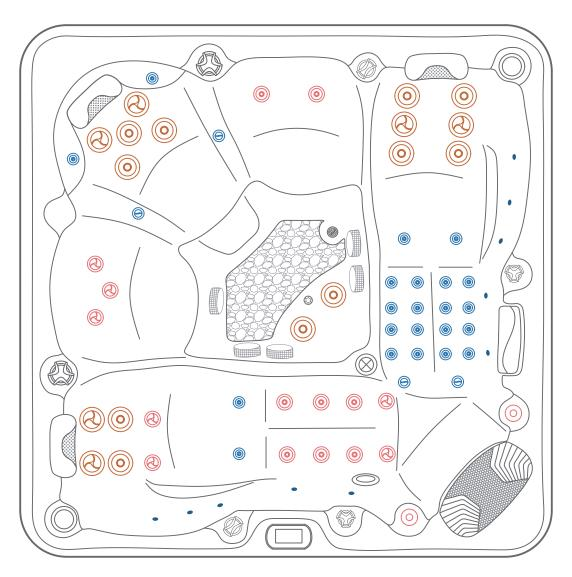


Dimensions: 230 x 230 x 90cm

An elegant elite spa. Room for 5 with impressive massage performance.




Dimensions: 230 x 230 x 95cm





22 x 2.25"Directional Jets





8 x 3.5 "Directional Jets



7 x 3.5 Impulse-Spining Jets

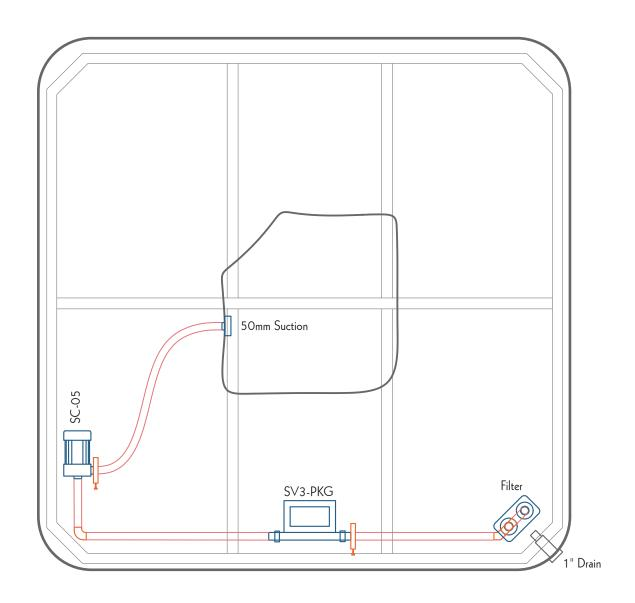


11 x 5"Directional Jets

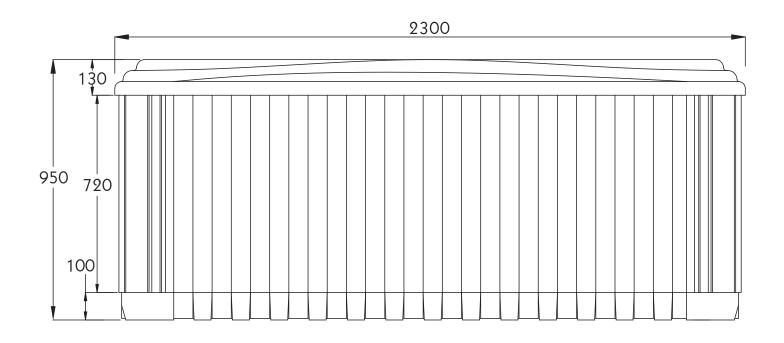


5 x 5"Impulse-Spining Jets

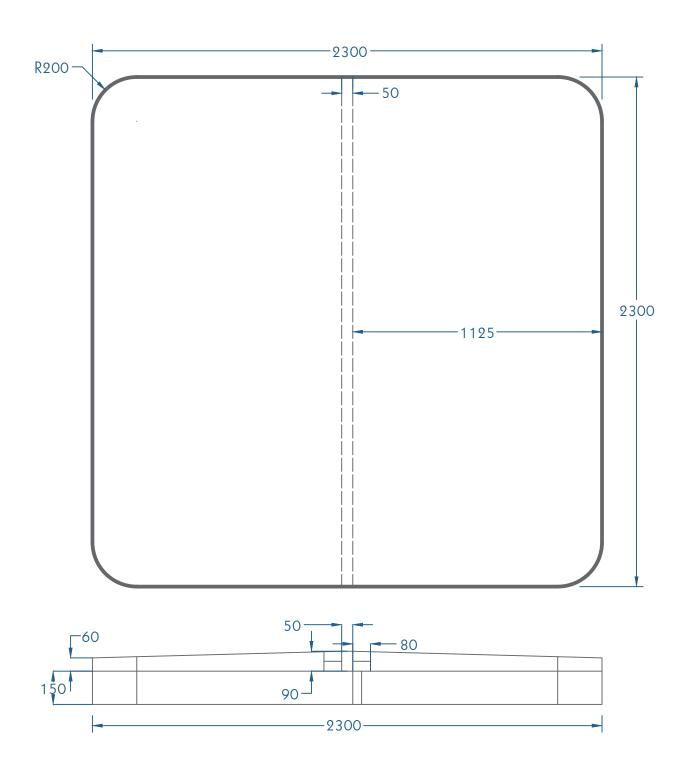












Hydrotherapy	****
Jets	58
Volume	1200 liters
Seating	5 persons
Dimensions	2300*2300*950 mm
Seat layout	



1. Captain Seat

- 2. Lounger
- 3. Shoulder and Foot Massage



<sup>\*</sup> Specifications will be altered in terms of design and quality improvement considerations. Notice that such conditions may change without notice.

### **SPECIFICATIONS**

Dry Weight	428kg
Maximum Temp	41 °C
Intuitive Spa Controller	Spanet / Other
Pump Allocation	2.5HP x 2
Circulation Pump	0.5HP x 1
Electrical Requirements	Max 45 amps

### **FEATURES**

Fiber Reinforced Acrylic Shell

Durable Cabinet

Perimeter Insulation

Ozone Water Clarification

Molded Curving Base

Structurally Hard Frame

Stunning Spa Light System

Outdoor Steps

Efficiently Operational Plumbing

Crystal Illuminated Cascade & Fountains

High-Density Foam Cover

Stainless Steel Jets

Relaxing Lounger Seats, foot & shoulder massage

Stereo Music System

Pop-In Beverage Bar Tray

SmartZone<sup>™</sup> Massage Area

### **OPTIONS**

UV Water Purification WiFi App-Based Control Extra Cabinet Insulation

### **WARRANTIES**

Frame	Frame Lifetime
Shell structure	10 years
Acrylic surface	5 years
Jets, plumbing & heater	5 years
Pumps & equipment	2 years