

MS-105 Technical Information Pack

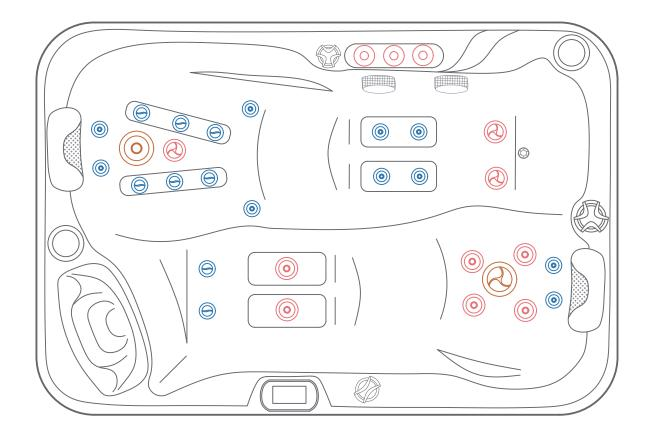


Dimensions: $200 \times 135 \times 90$ cm

An elegant elite spa. Room for 2 with impressive massage performance.



Dimensions: 200 x 135 x 90cm



10 x 2.25"Directional Jets

6 x 3.5"Directional Jets

1 x 5"Directional Jet

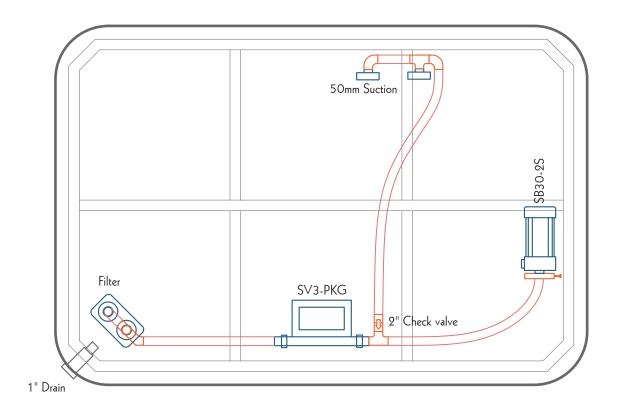
8 x 2.25 Impulse-Spining Jets

3 x 3.5"Impulse-Spining Jets

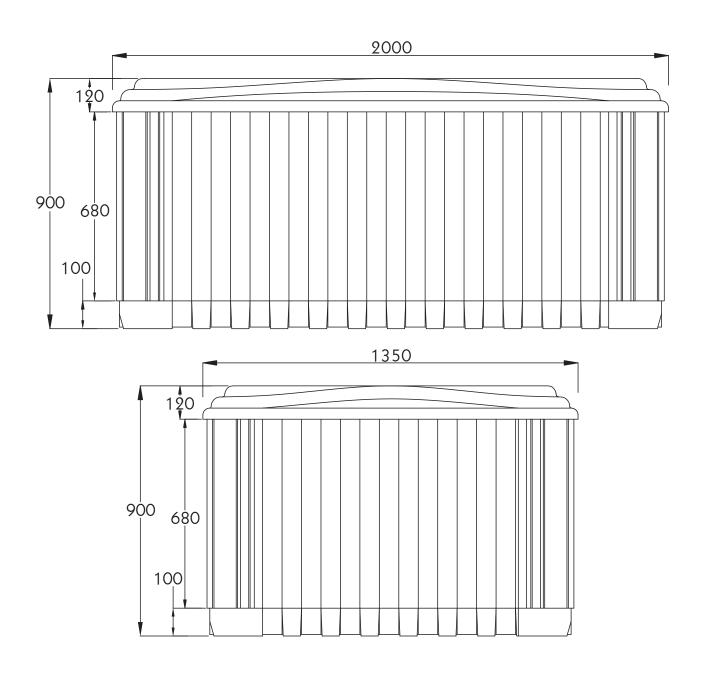
1 x 5"Impulse-Spining Jet

FILTRATION PLUMBING SPECIFICATIONS

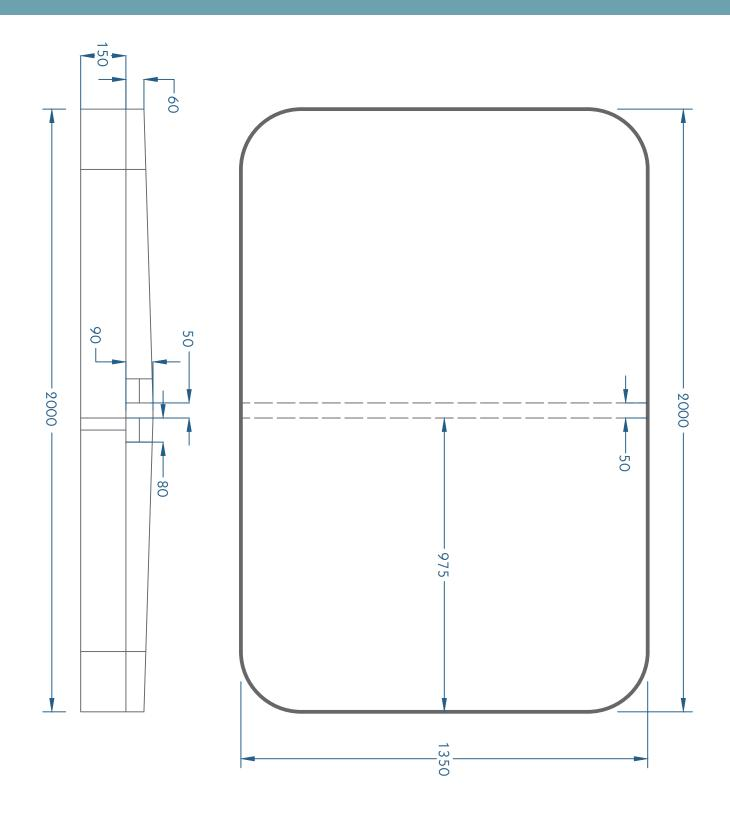
MS-105











Hydrotherapy	***
Jets	29
Volume	600 liters
Seating	2 persons
Dimensions	2000*1350*900 mm
Seat layout	
1. Captain Seat	2. Lounger
∀ X∀	
MONOCEROS	

* Specifications will be altered in terms of design and quality improvement considerations.

Notice that such conditions may change without notice.

SPECIFICATIONS

256kg
41 °C
Spanet / Other
2.5HP x 1
Max 32 amps

FEATURES

Fiber Reinforced Acrylic Shell
Durable Cabinet
Perimeter Insulation
Ozone Water Clarification
Molded Curving Base
Structurally Hard Frame
Stunning Spa Light System
Outdoor Steps
Efficiently Operational Plumbing
Crystal Illuminated Fountains
High-Density Foam Cover
Stainless Steel Jets
Relaxing Lounger Seats
Stereo Music System
SmartZone™ Massage Area

OPTIONS

UV Water Purification WiFi App-Based Control Extra Cabinet Insulation

WARRANTIES

Frame	Frame Lifetime
Shell structure	10 years
Acrylic surface	5 years
Jets, plumbing & heater	5 years
Pumps & equipment	2 years