

MS-107 Technical Information Pack

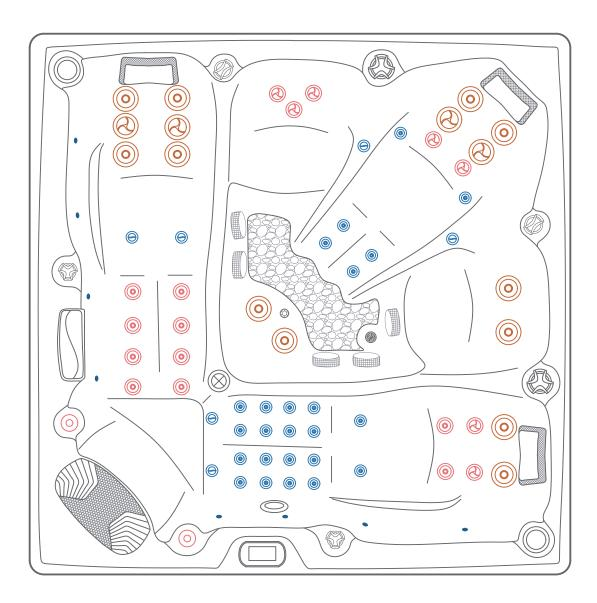


Dimensions: $230 \times 230 \times 95$ cm

An elegant elite spa. Room for 5 with impressive massage performance.



Dimensions: $230 \times 230 \times 95$ cm



② 24 x 2.25"Directional Jets

0 10 x 3.5"Directional Jets

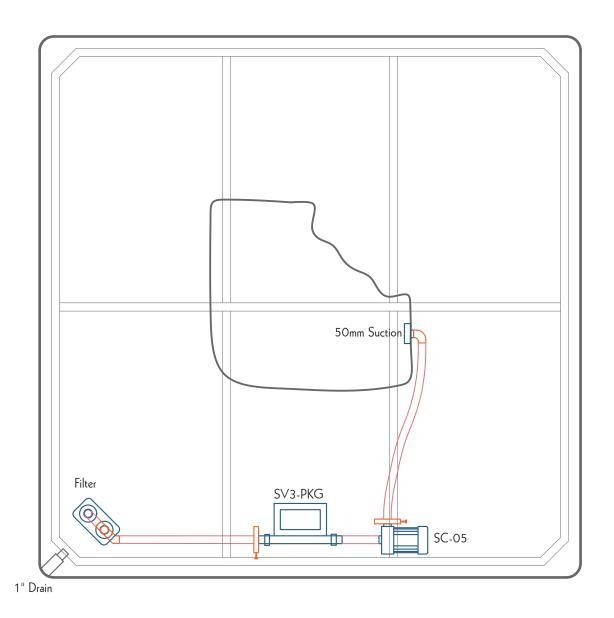
12 x 5"Directional Jets

4 x 5"Impulse-Spining Jets

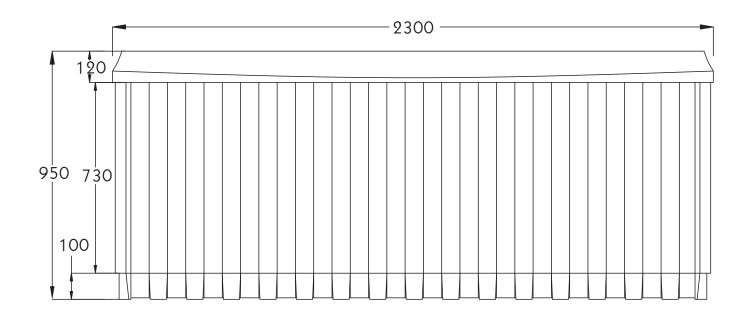
6 x 2.25 Impulse-Spining Jets

7 x 3.5"Impulse-Spining Jets

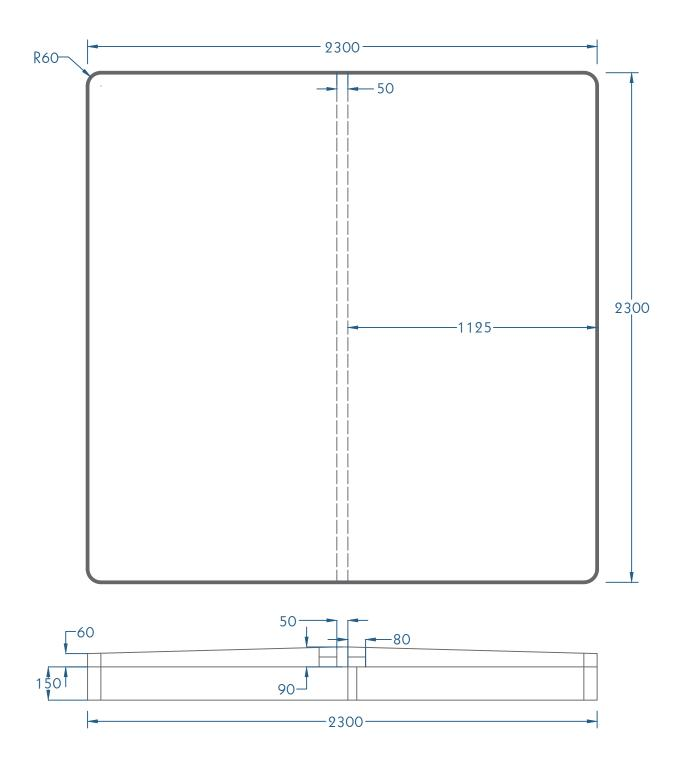












Hydrotherapy	****
Jets	63
Volume	1200 liters
Seating	5 persons
Dimensions	2300*2300*950 mm
Seat layout	



- 1. Captain Seat
- 2. Lounger
- 3. Plam and Foot Massage



^{*} Specifications will be altered in terms of design and quality improvement considerations. Notice that such conditions may change without notice.

SPECIFICATIONS

Dry Weight	428kg
Maximum Temp	41 °C
Intuitive Spa Controller	Spanet / Other
Pump Allocation	2.5HP x 2
Circulation Pump	0.5HP x 1
Electrical Requirements	Max 45 amps

FEATURES

Fiber Reinforced Acrylic Shell Durable Cabinet Perimeter Insulation Ozone Water Clarification Molded Curving Base Structurally Hard Frame Stunning Spa Light System Outdoor Steps Efficiently Operational Plumbing Crystal Illuminated Cascade & Fountains High-Density Foam Cover Stainless Steel Jets Relaxing Lounger Seats, foot massage Stereo Music System Pop-In Beverage Bar Tray SmartZone™ Massage Area

OPTIONS

UV Water Purification WiFi App-Based Control Extra Cabinet Insulation

WARRANTIES

Frame	Frame Lifetime
Shell structure	10 years
Acrylic surface	5 years
Jets, plumbing & heater	5 years
Pumps & equipment	2 years