

# MS-108 Technical Information Pack

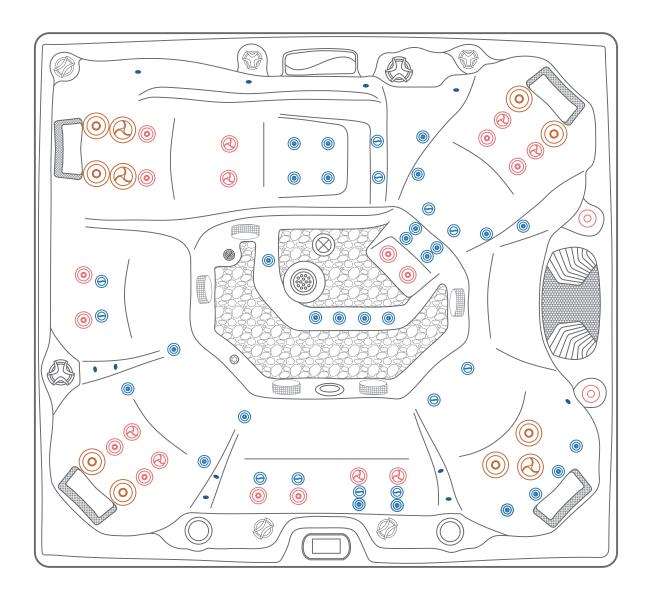


Dimensions:  $220 \times 240 \times 95$ cm

An elegant elite spa. Room for 7 with impressive massage performance.



Dimensions:  $220 \times 240 \times 95$ cm



27 x 2.25"Directional Jets

12 x 3.5"Directional Jets

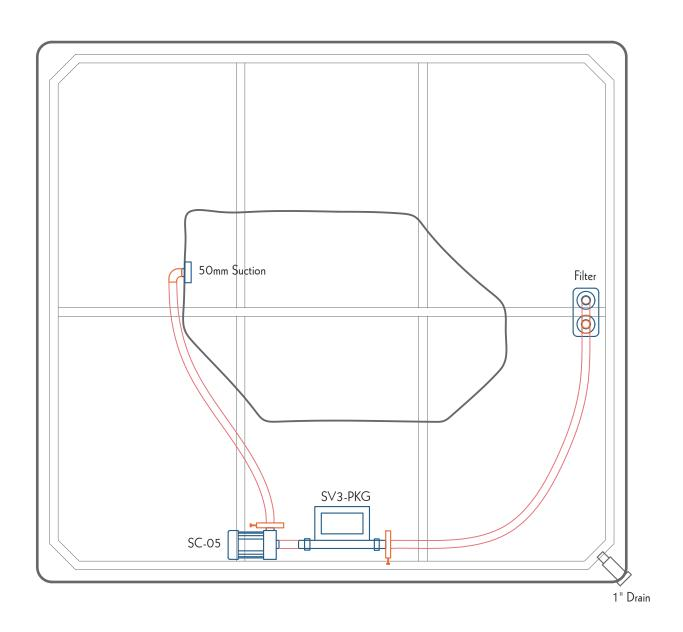
8 x 5"Directional Jets

12 x 2.25"Impulse-Spining Jets

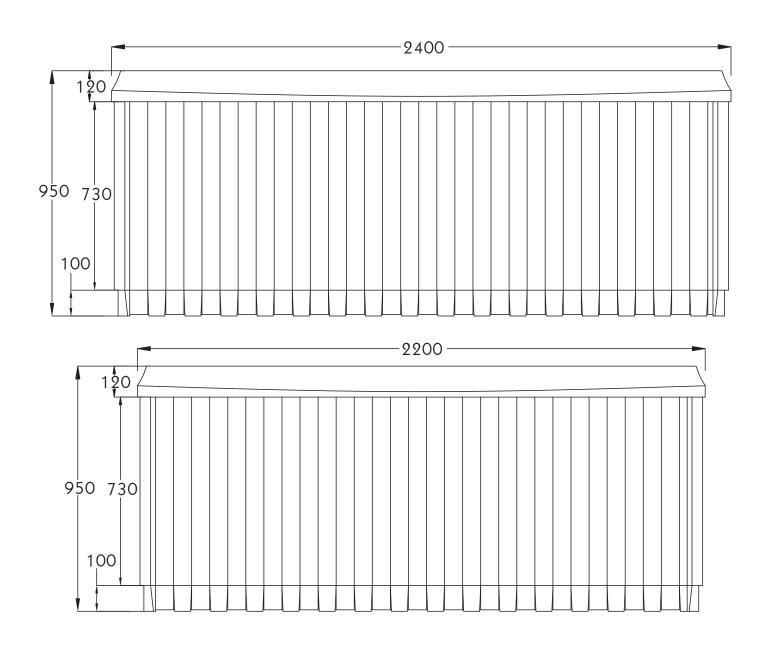
8 x 3.5"Impulse-Spining Jets

3 x 5"Impulse-Spining Jets

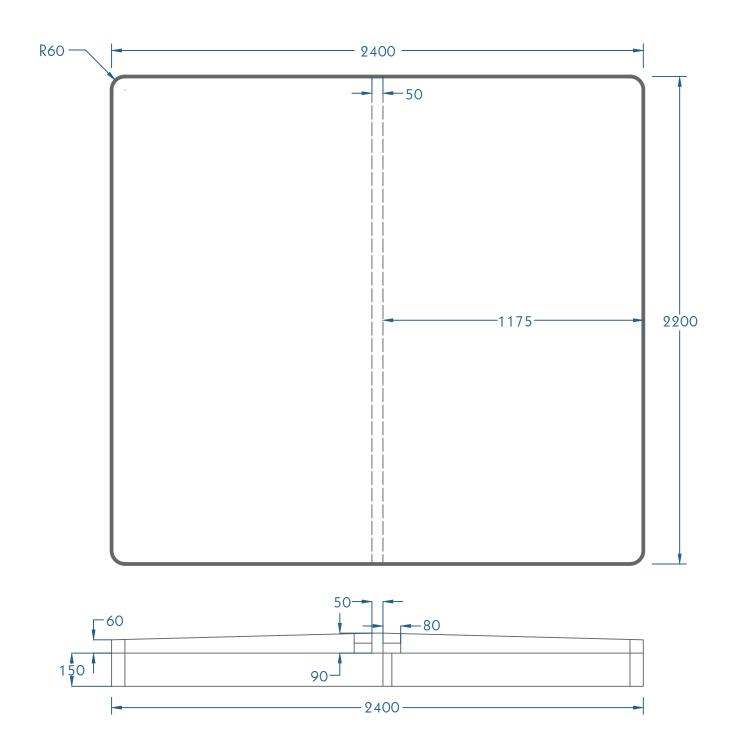












Hydrotherapy	****
Jets	71
Volume	1510 liters
Seating	7 persons
Dimensions	2200*2400*950mm
Seat layout	



- 1. Lounger
- 2. Captain Seat
- 3. Back and Foot Massage
- 4. Waist and Palm Massage
- 5. Friends Seat



<sup>\*</sup> Specifications will be altered in terms of design and quality improvement considerations. Notice that such conditions may change without notice.

### **SPECIFICATIONS**

Dry Weight	510kg
Maximum Temp	41 °C
Intuitive Spa Controller	Spanet / Other
Pump Allocation	2.5HP x 2
Circulation Pump	0.5HP x 1
Electrical Requirements	Max 45 amps

### **FEATURES**

Fiber Reinforced Acrylic Shell
Durable Cabinet
Perimeter Insulation
Ozone Water Clarification
Molded Curving Base
Structurally Hard Frame
Stunning Spa Light System
Outdoor Steps
Efficiently Operational Plumbing
Crystal Illuminated Cascade & Fountains
High-Density Foam Cover
Stainless Steel Jets
Relaxing Lounger Seats, foot massage
Stereo Music System
Pop-In Beverage Bar Tray

### **OPTIONS**

UV Water Purification WiFi App-Based Control Extra Cabinet Insulation

SmartZone™ Massage Area

## **WARRANTIES**

Frame	Frame Lifetime
Shell structure	10 years
Acrylic surface	5 years
Jets, plumbing & heater	5 years
Pumps & equipment	2 years